Speech and Language Therapy Pack – Past and Present Tense



Verb Tenses

Verb tenses are the endings we put on our action words to show when something has happened. In this booklet, we will talk about present tense (things that are happening now) and past tense (things that have already happened):

Present Tense	'-ing' words e.g. runn <u>ing</u> , jump <u>ing</u> , sing <u>ing</u>
Past Tense	Regular past tense '-ed' words e.g. jump <u>ed</u> Irregular past tense words e.g. <u>ran</u> , <u>sang</u>

Activity One: Verb Sorting

- 1. Cut out the word cards on pages 3 and 4
- 2. Sort the words into present tense (happening now) or past tense (already happened). You may need to read the words aloud to the child.
- 3. For an extra challenge, try using the word in a sentence using these sentence starters:
 - Present Tense: Today I/we/he/she/the dog...
 - Past Tense: Yesterday I/we/he/she/the cat...

Verb Sorting Activity

When did it happen? Cut out the verbs on the other pages. Match the pairs of past and present tense of each verb on this page.

Past	Present

twinkl

Page 1 of 3

twinkl.co.uk

spoke	kick
gave	sing
hug	walk
ate	kissed
jump	go
growl	yelled
slept	smell
give	buy
looked	sang
grabbed	got
jumped	kicked

twinkl


Page 2 of 3


twinkl.co.uk

kiss	speak
hugged	walked
sleep	went
grab	eat
growled	look
bought	smelled
yell	get

Activity 2: Verb Tense Cards

- 1. Cut out the picture cards on pages 6 to 13.
- 2. You can play several different games with these cards to match the present tense verb with the past tense verb:
 - Memory: Place the cards face down and take turns to turn two over at time, searching for the matching pairs. You can start with 4 word pairs (8 cards in total) and increase
 - <u>Snap:</u> Shuffle the cards and split the deck in two. Take turns to place a card down. Use the word you placed down in a sentence. You can 'snap!' when you spot a past-present word pair
 - <u>Go Fish:</u> Shuffle the deck. Give each player 5 cards then place the remaining face-down in a pile between the players. Take turns to ask a specific person if they have the present/past tense version of your card. For example, if Jess has the card 'swam' she could say, 'Tom, do you have 'swim'?' Keep playing until all cards have been taken. The player with the most pairs wins!



































































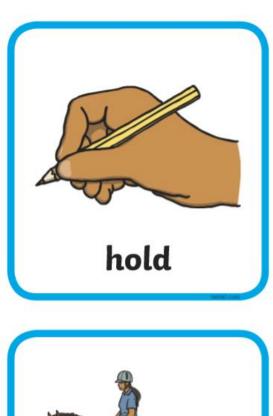





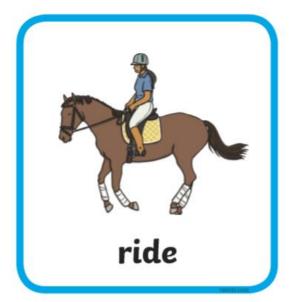

































Activity 3: Verb Tense Boardgame

- 1. You will need your own dice and counters for this game
- 2. Take turns to roll the die and move the required spaces. When you land on a square, change the verb from present tense to past tense and use the new word in a sentence.
- 3. The player who finishes first wins!

